st BUDGET HEARING

Board of Lee County Commissioners Continuation Budget 9/6/16





BoCC Strategic Priorities







Budget Timeline



June 1		Preliminary tax base estimate from Property Appraiser
June 7		^{1st} draft budget review
June 21		2 nd draft budget review
July 1		Final tax base numbers released
August 2		TRIM tax rates set (General Fund rate reduced)
August 16	→	3 rd and final draft review
September 6		1 st public hearing
September 20	\rightarrow	2 nd public hearing



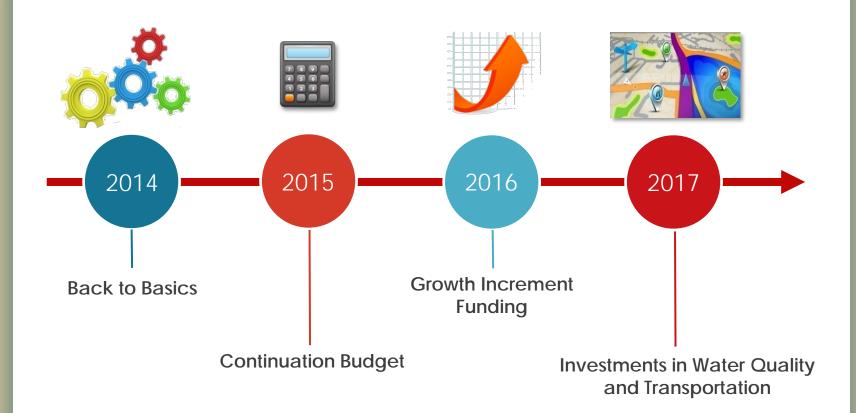
Policy Work Sessions Leading Up •••••





Year-by-Year







Where We Are Today

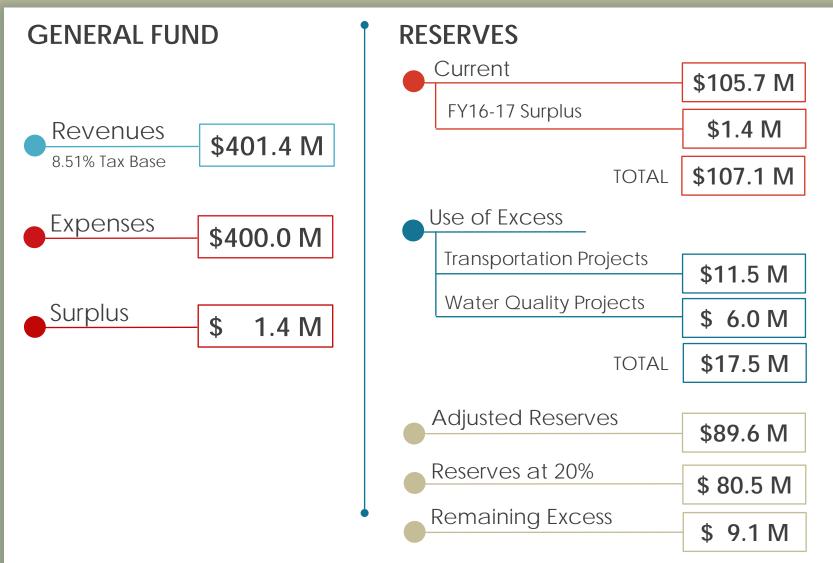


General Fund Millage	Reduced from 4.1506 to 4.0506 on August 2 (First General Fund millage reduction since 2007)
General Fund Reserves	At 20% target with \$9 million of projected excess reserves
Added Capital Investment	 \$90.1 million for the next five years \$6 million for Water Quality \$84.1 million for Transportation Infrastructure No new debt



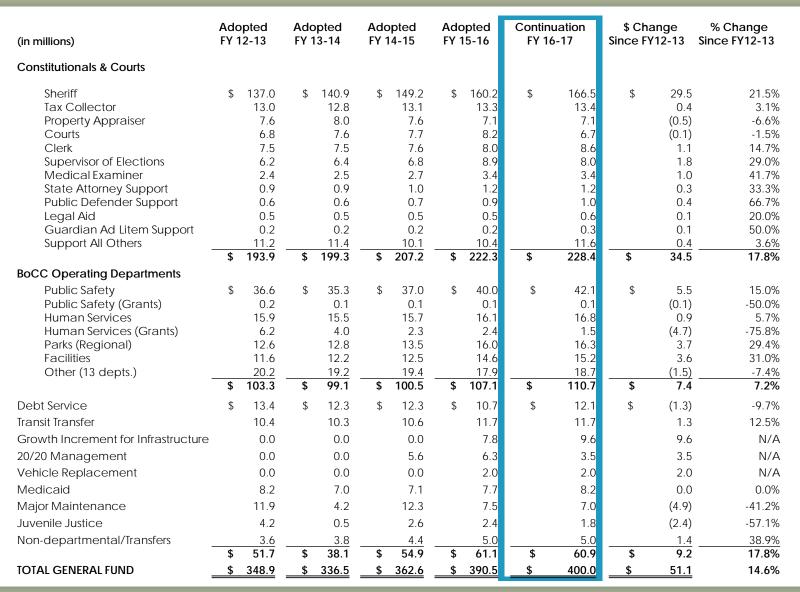
Fiscal Year 16-17







<u>General Fund FY 2016-2017</u>





General Fund FY16-17

8.51% Property Value Increase

			Roll Back					
Ę	Millage	3.9006	3.9184	3.9506	4.0006	4.0506	4.1006	4.1506
Continuation	Revenue	391,758,727	392,908,244	394,987,707	398,216,687	401,445,695	404,674,647	407,903,627
Contir	Expense *	400,027,632	400,027,632	400,027,632	400,027,632	400,027,632	400,027,632	400,027,632
0	Continuation Surplus/(Deficit)	(8,268,905)	(7,119,388)	(5,039,925)	(1,810,945)	1,418,063	4,647,015	7,875,995
rring	Outstanding Issues (Recurring):							
Recurring	Total	0	0	0	0	0	0	0
Outstanding	Expenses including Outstanding Issues	400,027,632	400,027,632	400,027,632	400,027,632	400,027,632	400,027,632	400,027,632
utsta	Surplus/(Deficit)	(8,268,905)	(7,119,388)	(5,039,925)	(1,810,945)	1,418,063	4,647,015	7,875,995
0								
ves	Current Reserves	105,700,000	105,700,000	105,700,000	105,700,000	105,700,000	105,700,000	105,700,000
eser	Expenses paid from Excess Reserves:							
ss Re	Transportation Projects	11,501,354	11,501,354	11,501,354	11,501,354	11,501,354	11,501,354	11,501,354
Projects from Excess Reserves	Water Quality Projects	6,000,000	6,000,000	6,000,000	6,000,000	6,000,000	6,000,000	6,000,000
E E		47.504.054	47 504 054		47 504 054	47 504 05 4	47.504.054	47 504 054
s fro	Total	17,501,354	17,501,354	17,501,354	17,501,354	17,501,354	17,501,354	17,501,354
ject	Adjusted Reserves	79,929,741	81,079,258	83,158,721	86,387,701	89,616,709	92,845,661	96,074,641
Pro	Reserves at 20%	80,500,000	80,500,000	80,500,000	80,500,000	80,500,000	80,500,000	80,500,000
	Remaining Excess	(570,259)	579,258	2,658,721	5,887,701	9,116,709	12,345,661	15,574,641



CIP Five-Year Spending

	FY16-17	5-Year Total FY16-17 to FY20-21	
Natural Resources	\$2.8 million	\$13.2 million	
Solid Waste	\$2.2	\$12.3	
Parks	\$0.3	\$2.2	
Community Development	\$0.0	\$0.4	
Libraries	\$8.0	\$12.8	
Public Safety	\$0.3	\$0.3	
Utilities	\$49.7	\$240.3	
Transportation	\$46.6	\$206.3	
Total	\$109.9 million	\$487.8 million	



CIP Added Investment



5 – Years

	BP Economic Settlement	Internal Loan Repayment	Excess Reserves	Growth Increment Funding	Total
DOT	\$4,182,689	\$4,315,957	\$11,501,354	\$64,144,368	\$84,144,368
Natural Resources			\$6,000,000		\$6,000,000
Total	\$4,182,689	\$4,315,957	\$17,501,354	\$64,144,368	\$90,144,368





Transportation



ASSUMPTIONS

2

3

- State of Florida Matching Grant for Big Carlos Bridge (\$25 Million)
- All GIF Funding for Six Years Dedicated to DOT Projects (\$64.1 million)
- \$20 Million of Additional Funding Dedicated to Projects
- BP Economic Settlement (\$4,182,689)
- Internal Loan Repayment (\$4,315,957)
- Excess General Fund Reserves (\$11,501,354)

WHAT THAT GETS IN 5 YEARS

- Everything currently in CIP with any cost adjustments, landscaping projects, and provides \$4.5 million additional funding for BPAC priority sidewalk projects
 - Big Carlos Bridge Replacement (FY20-21)

3

4

5

6

8

- Three Oaks Parkway Extension North (FY19-20)
- Lehigh Acres Road Resurfacing (\$5M/Yr. for 5 Years)
- Hickory Boulevard Bridges Design (FY20-21)
- Ortiz Avenue Widening, Colonial to MLK (FY19-20)
- Accelerate Estero Blvd. Phases
- Potential Acceleration Littleton Rd. 4-Laning (FY20-21)



Water Quality



ASSUMPTIONS

2

3

- Specific Projects all Funded in Five-Year Timeframe
- Caloosahatchee TMDL Reduction (\$2M Set Aside Annually in FY16-17 and FY17-18)
- \$6M of General Fund Excess Reserves Used to Balance

WHAT THAT GETS IN 5 YEARS



2

3

4

5

6

8

Nalle Grade Stormwater Park (\$3M; Construction in 17-18)

Hendry Creek West Branch Improvements (\$1.8M; Construction in 19-20)

Deep Lagoon Hydrological Restoration (\$3M; Construction in 18-19)



- Caloosahatchee TMDL (\$4M; Projects Identified by 2017)
- **NFM Water Surface Improvements** (\$400,000; 16-17)
- Sunniland / 9 Mile Run Drainage (\$350,000; 18-19)
- Lakes Park Littoral Zone (\$600,000; 17-18)



Total - \$13.2 Million

Results



- Balanced Budget last 4 Years
- Additional Investment in Roads and Water Quality
- Reduced Millage for First Time in a Decade
- Additional Investment in Law Enforcement and EMS
- Reduced Debt

