# Proposed FY23 Rate Adjustments

Board of Lee County Commissioners Workshop - April 4, 2023





## **AGENDA**

## **Lee County Utilities Financial Impacts**

- ✓ Fort Myers Beach Advanced Water Reclamation Facility
- ✓ South East Advanced Water Reclamation Facility
- ✓ Other Population Growth Capital Improvement Projects

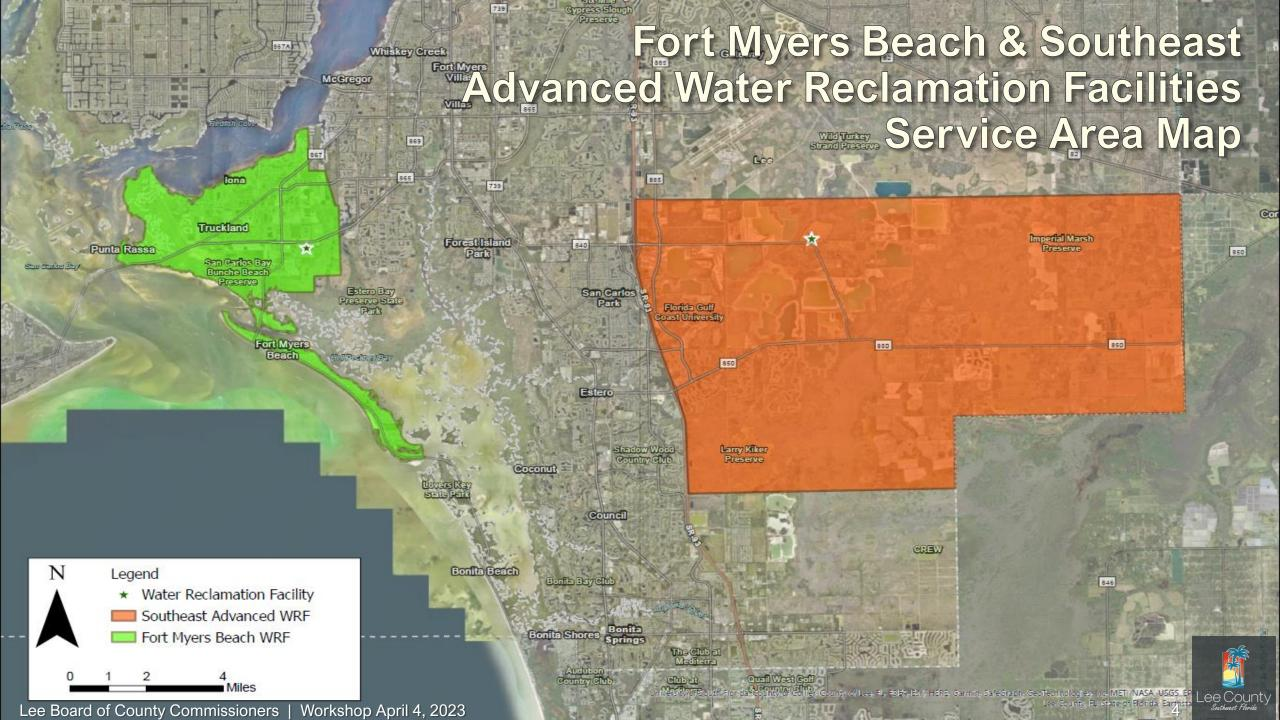
#### **2023 Lee County Utilities Annual Rate Study**

- ✓ Inflation
- ✓ New Debt & Asset Reinvestment
- ✓ Rate Adjustment Options
- ✓ Annual Price Indexing for Rate Stabilization




# QUESTIONS

- 1. Do you have a preferred rate adjustment option to fund Lee County Utilities' Operations and Capital Improvement Program?
- 2. Do you want to pursue annual rate indexing for long-term rate stabilization?



# Fort Myers Beach Advanced Water Reclamation Facility



## 1979

#### Plant operations began

- Treatment inefficiency due to age.
- Does not meet capacity needs for future population growth

2022

#### July

 Master Plan for Rehabilitation & Resiliency Completed. 2022

#### September

- Facility significantly damaged by Hurricane Ian storm surge.
- Master Plan will be modified to address potential future surge & flooding.

\$209M

#### **Cost Estimate**

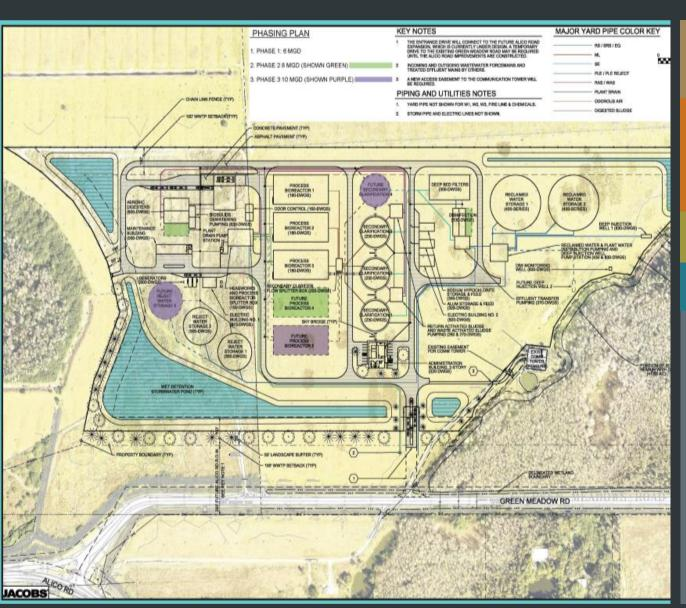
\$32M Anticipated
 FEMA reimbursement

#### Restoring facility on existing site, while in operation:

- ✓ No other suitable property available & potential rezoning of new site.
- ✓ Entire service area is at similar or lower ground elevation, including potential new site.
- ✓ Cost prohibitive: Building new plant at another location would require additional collection system improvements to divert flow to a new plant.
- ✓ Could not delay critical Deep Injection Well #2 & Switch Gear/Belt Press projects as part of plant rehabilitation.



## South East Advanced Water Reclamation Facility



Advanced water reclamation facility for South East County - Alico/Corkscrew region

2025
Construction
Begin

**2028**Summer
Completion

**\$159.5M**Cost Estimate

Will be built to withstand storm winds & 100 yr. flood elevation

Focus on higher water quality, resiliency & redundancy

#### **BoCC Approvals**

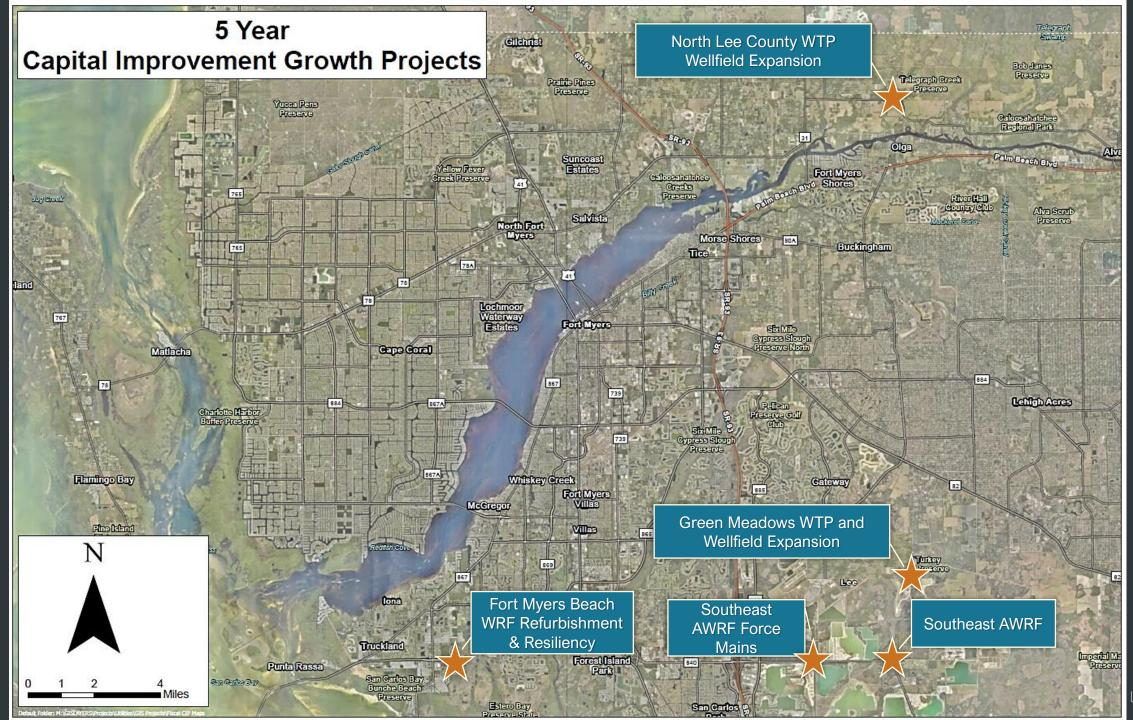
- 2017 land swap
- 2019 private property purchase
- 2023 Southeast Force Main Improvements connecting existing network to new facility. Divert some flow from Three Oaks AWRF to create capacity.

2010 Utilities Master Plan
Identified South County
population growth, which led
to Three Oaks WRF
expansion & need for new
WRF.

## POPULATION GROWTH PROJECTS

Major Growth Projects	FY23	FY24	FY25	FY26	FY27	CIP Year 6-10	Total Estimated Project Costs
SE Water Recl. Facility	\$1.75	\$7.00	\$32.50	\$55.00	\$48.20	\$15.00	\$159.45
SE Force Main	\$0.50	\$3.00	\$6.50	\$12.00	\$10.00	\$1.00	\$33.00
SE Wellfield Expansion & Water Capacity Enhancements	\$2.05	\$1.60	\$3.50	\$10.50	\$4.00	\$21.50	\$43.15
FMB Water Recl. Facility Refurbishment & Resiliency	\$2.03	\$3.00	\$41.00	\$46.00	\$46.00	\$71.00	\$209.03
NLC Wellfield		\$3.70	\$8.50	\$7.30			\$27.50
Total	\$6.33	\$18.3	\$92.0	\$130.8	\$108.20	\$108.5	\$464.13

Aggregate Capital Improvement Program/Major Maintenance: \$785M for the 10-year period





## **HURRICANE IAN IMPACTS**

#### **Permanent Repairs & Improvements**

- Fort Myers Beach AWRF Hardening & Resiliency Improvements
- Replace 122 Lift Station Control Panels & Harden
- Replace 11 Lift Station Generators
- Lift Station & Force Main Rehabilitation on Matlacha Island

- Anticipate FEMA / State
   Reimbursement for Temporary &
   Permanent Improvements
- Rate Adjustment Options Do Not Include Hurricane Ian Projects

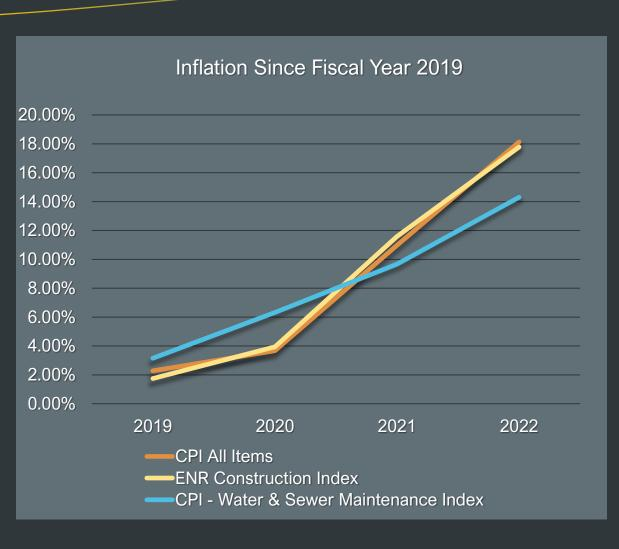
## Lee County Utilities

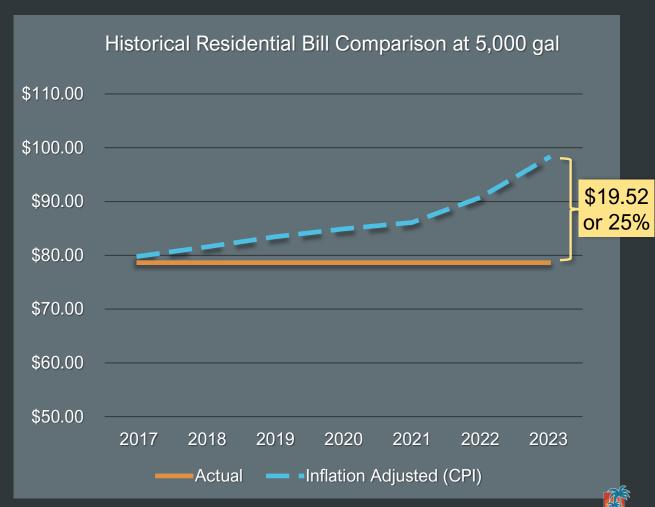
## 2023 Annual Rate Study

Thierry Boveri, CGFM Vice President Raftelis Public Management Group, Inc.

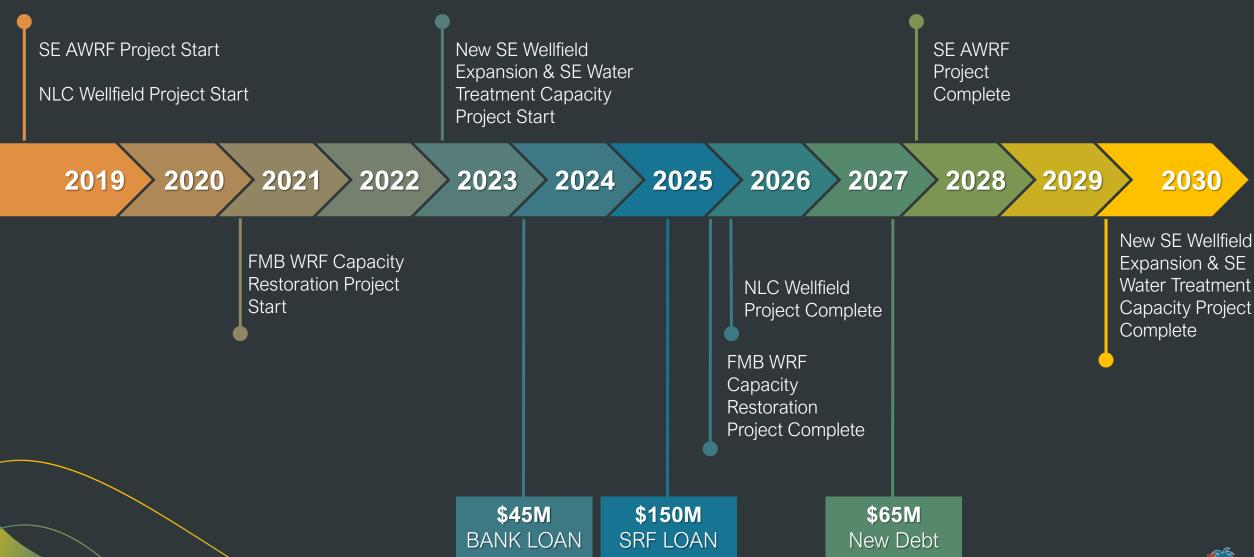


## **Recent Inflation Trends**





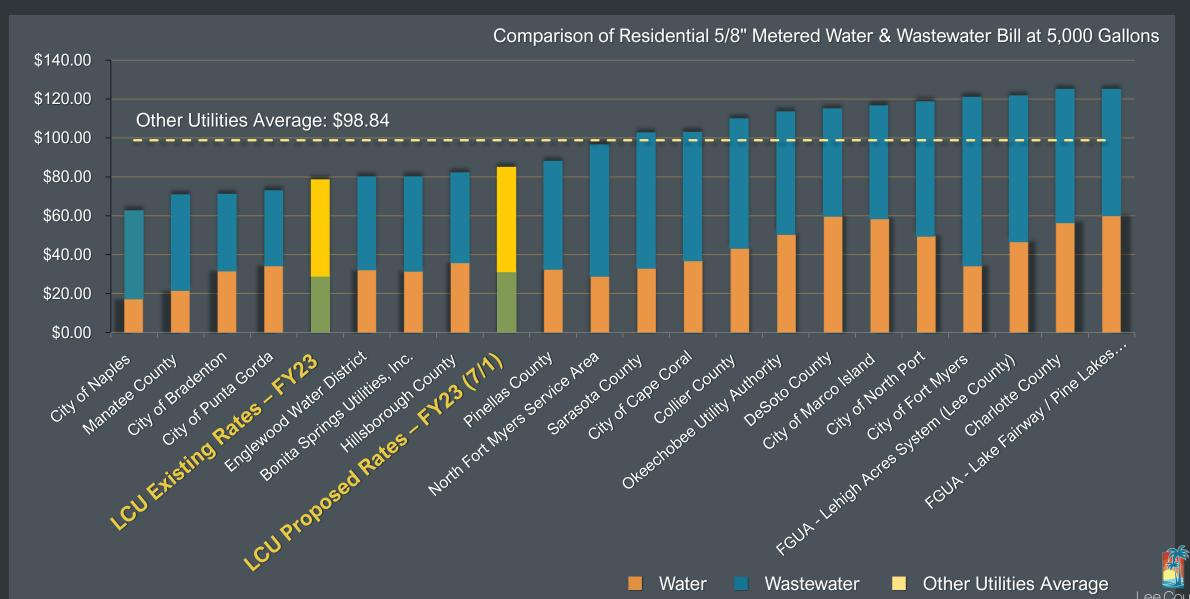
## **New Debt & Asset Reinvestment**



# Rate Adjustment Options

	Existing	2023	2024	2025	2026	2027
Option 1: 3-Year 11.5% Flat Increase		11.5%	11.5%	11.5%	4% Annual Indexing	4% Annual Indexing
Monthly Average Bill Increase	\$78.64	\$9.05	\$10.08	\$11.27	\$4.33	\$4.56
New Total Average Monthly Bill		\$87.69	\$97.77	\$109.04	\$113.37	\$117.93
Option 2: 5-Year 8% Flat Increase		8%	8%	8%	8%	8%
Monthly Average Bill Increase	\$78.64	\$6.29	\$6.81	\$7.33	\$7.94	\$8.60
New Total Average Monthly Bill		\$84.93	\$91.74	\$99.07	\$107.01	\$115.61
Option 3: 5-Year Tapered Increase		12%	9%	7%	5%	4% Annual Indexing
Monthly Average Bill Increase	\$78.64	\$9.41	\$7.94	\$6.71	\$5.10	\$4.31
New Total Average Monthly Bill		\$88.05	\$95.99	\$102.70	\$107.80	\$112.11

# FY23 Utility Rate Comparison



# FY23 Utility Rate Comparison

	Lee County			Charlotte	Collier	Manatee	Sarasota	Survey
	Opt 1	Opt 2	Opt 3	County	County	County	County	Average
Existing	\$78.64	\$78.64	\$78.64	\$124.99	\$109.90	\$70.85	\$102.60	\$102.09
FY23	\$87.69	\$84.93	\$88.05	\$124.99	\$109.90	\$77.76	\$102.60	\$103.81
FY24	\$97.77	\$91.74	\$95.99	\$124.99	\$113.23	\$85.34	\$111.14	\$108.68
FY25	\$109.04	\$99.07	\$102.70	\$124.99	\$117.08	\$93.66	\$117.63	\$113.34
FY26	\$113.37	\$107.01	\$107.80	\$124.99	\$120.62	\$102.79	\$124.15	\$118.14
FY27	\$117.93	\$115.61	\$112.11	\$124.99	\$124.28	\$112.81	\$131.02	\$123.28
5-Year Projection								

## **Annual Indexing Policy Considerations**

# Florida Public Service Commission Index

Typically, Less Than Consumer Price Index

Used By Franchise Utilities In Florida

Consider Annual Index Maximum 5%

Seek Bocc Approval If Greater

## Consumer Price Index

Easy To Understand

Does Not Match Utility Costs as Well as Water & Sewer Maintenance Index

Consider Annual Index Maximum 5%

Seek Bocc Approval If Greater

# Water And Sewer Maintenance Index

Most Closely Tracks Utility Cost Structure

Consider Annual Index Maximum 5%

Seek Bocc Approval If Greater



# QUESTIONS

- 1. Do you have a preferred rate adjustment option to fund Lee County Utilities' Operations and Capital Improvement Program?
- 2. Do you want to pursue annual rate indexing for long-term rate stabilization?

