#### **Lee County Coronavirus Relief Fund Reporting**

Program Updates as of December 10, 2021




#### As of December 10, 2021

## CRF Direct Allocation Expenditures

CARES Act Community Aid (11124600100)	Open PO/ Contract Amount or Program Approvals Not Yet Distributed	Actual as of December 10, 2021	TOTAL
Individual Assistance (Rent Mortgage Utility)		\$28,328,282	
Business Assistance		\$14,415,500	
Childcare Support		\$2,851,369	
Human Services and Food Banks		\$6,597,053	
PPE		\$2,395,405	
COVID-19 Testing/Vaccine		\$478,124	
SUB TOTAL		\$55,065,733	\$55,065,733
CARES Act Government Expenses (11123400100)	Open PO/Contract Amount or Program Approvals Not Yet Distributed	Actual as of December 10, 2021	TOTAL
Public Safety		\$62,273,503	
Municipal		\$10,326,021	
Technology		\$3,834,086	
Facility Cleaning and Modifications		\$2,960,401	
SUB TOTAL		\$79,195,411	\$79,394,011

TOTAL CARES Act Community Aid and Government Expense	\$134,459,744	\$134,459,744
--	---------------	---------------

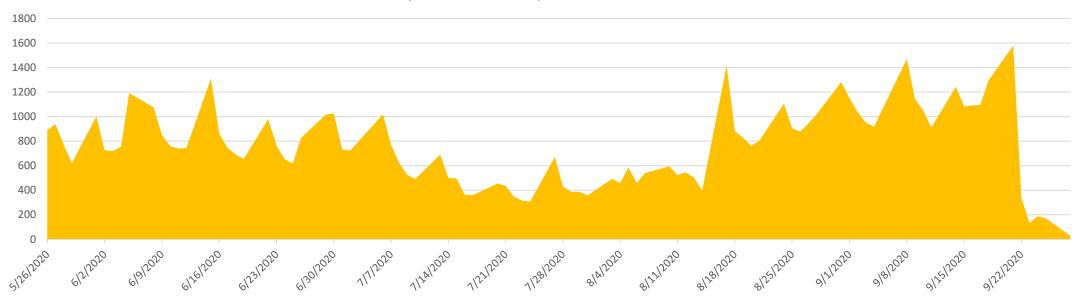
## LeeCARES Programs



## LeeCARES Assistance Support Call Center

Assistance Type	Call Volume	
Business Assistance	7,670	
Human Services Assistance	58,464	
TOTAL	66,134	

#### Daily Calls Handled by Lee CARES Call Center



## LeeCARES All Individual Assistance Programs

Applications Received 31,191

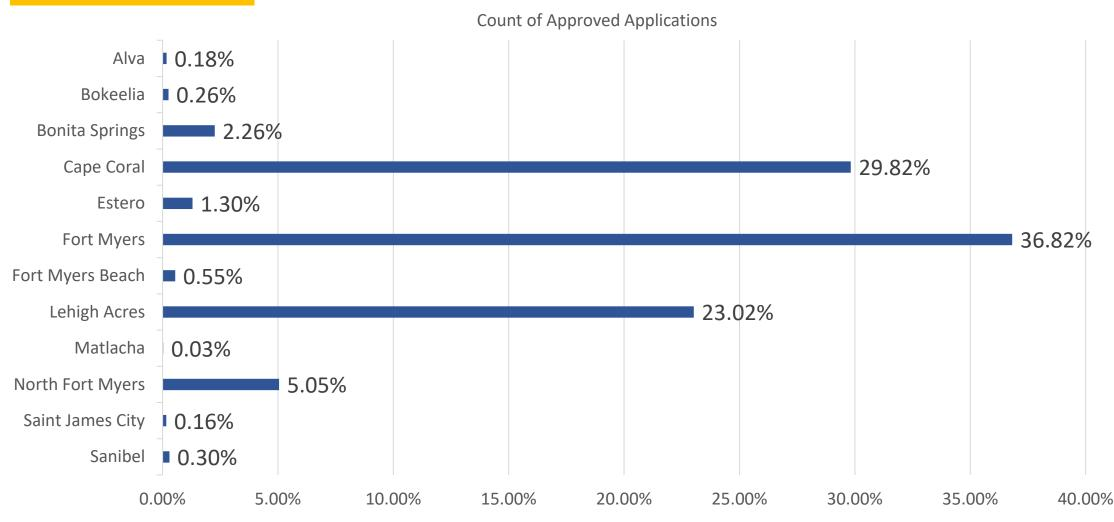
Applications Approved 20,922

Approved applications may receive multiple types of assistance.

	Total Assistance Cases	Total Payments Approved	Average Paid per Request
Electric Utility	13,926	\$4,429,011	\$318
Water Utility	6,756	\$1,375,870	\$204
Rent	9,583	\$16,214,517	\$1,692
Mortgage	3,769	\$6,390,905	\$1,696
TOTAL	34,034	\$28,410,303	

#### LeeCARES All Individual Assistance Programs

#### **Assistance by Location**



#### LeeCARES PPE Assistance

#### **TOTAL Distributions = 10,773,883**

Business PPE Round 1 & 2 (Businesses Assisted = **2,372**)

1,321,572

Childcare

186,410

PPE Available for Public (Distribution by community partners)

1,368,658

Private Schools (27 schools; 4,988 students)

14,248

Distributions to County Government Entities: County Departments, Municipalities, and Constitutionals

5,702,836

Distributions to State Entities: Assisted Living Facilities/ Nursing Homes, Emergency Operations Center Web

2,180,159

PPE Equipment	Distributed
Gloves	3,679,615
Masks and Face Shields	4,785,570
Hand Sanitizer	227,153
Disinfecting Spray/Wipes	1,890,862
Other PPE Items (thermometers, gowns, etc.)	190,683

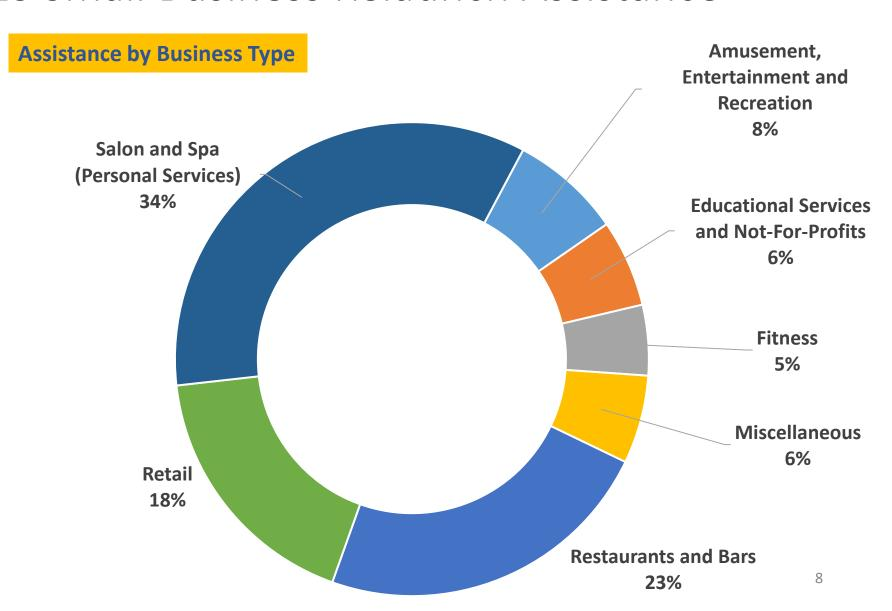
#### LeeCARES Small Business Relaunch Assistance

**Small Business Relaunch Assistance** 

Applications Received **2,605** 

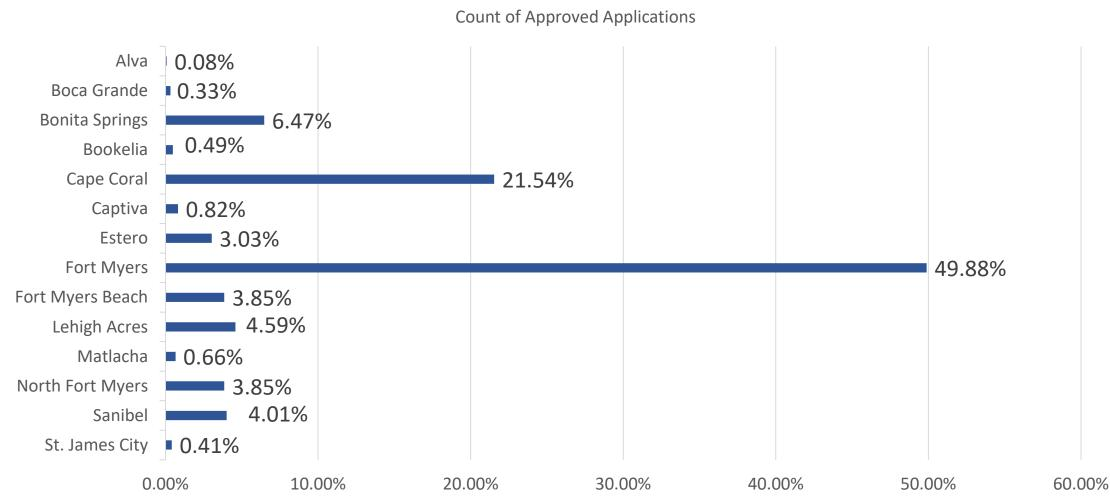
Applications Approved **1,232** 

Total \$12,365,000



#### LeeCARES Small Business Relaunch Assistance

#### **Assistance by Location**



#### LeeCARES Small Business Rehire Assistance

Small Business
Rehire Assistance
Applications Received

336

Applications Approved for Initial Payment

134

Rehires (FTEs)

323

Total \$1,829,000

Non Profits
Rehire Assistance

**Applications Received** 

35

Applications Approved for Payment

**16** 

Rehires (FTEs)

43

Total

\$221,500

# LeeCARES Human Service Agencies 501(c)(3) and 501(c)(19)

# Applications Received 66 Applications Approved 65 Total \$1,799,296

#### LeeCARES Childcare Scholarships

Scholarships Requested	Scholarships Received	Providers Enrolled	Scholarship Commitment	Total Paid Out
1,478	1,125	109	\$3,600,000	\$2,033,514

# LeeCARES Childcare Facility Deep-Disinfecting Assistance

Childcare Organizations  90		Facilities Cleaned  110	
Approved Funds Requested \$918,103	Avg. Assistance Approved Per Agency \$10,201	Average Disinfecting Cycle Every 7 Days	Total Paid Out <b>\$817,135</b>

Initial Assistance Date — June 1, 2020 through August 7, 2020 Extended Assistance Date — August 8, 2020 through December 30, 2020 Facilities may include exterior playgrounds and buses.

# LeeCARES Food Security

Food Pantry Grants
Applications Received 208
Applications Approved  66

**Funds Approved** 

\$330,000

Food Bank Reimbursements		
	Funds Allocated	Funds Reimbursed
Harry Chapin Food Bank	\$2,750,000	\$2,750,000
Midwest Food Bank	\$697,500	\$697,352
Community Cooperatives \$465,000		\$465,000
TOTALS	\$3,912,500	\$3,912,352

# CARES Act Coronavirus Relief Fund Expenditures

CARES Act Coronavirus Relief Fund Direct Allocation		\$134,459,744
TOTAL Actual Spent (as of December 10, 2021)	\$134,459,744	
Additional: Open PO/Contract Amount or Program Approvals Not Yet Distributed	\$0	
Balance Remaining		\$0