Lee County Coronavirus Relief Fund Reporting

Program Updates as of March 31, 2021



Executive Summary

Community Aid

- Through March 2021 the County has disbursed \$54 million in community aid through the LeeCARES program in the forms of rent, mortgage and utility payment assistance, business grants, PPE distribution, food supplies, childcare scholarships and COVID-19 testing. An additional \$3.1 million of assistance has been obligated and payment is pending.
- LeeCARES Emergency Rental Assistance established by section 501 of Division N of the Consolidated Appropriations Act, 2021 began on March 1, 2021.

Government Expenses

- Lee County is also reimbursing some units of local government for COVID-19 response expenditures:
 - Board of County Commissioners operating departments
 - Lee County Sheriff's Office
 - Clerk of Courts, Tax Collector, Medical Examiner
 - Municipalities (Bonita Springs, Cape Coral, Estero, Fort Myers, Fort Myers Beach, Sanibel)
 - Independent Fire Districts (17 separate districts)


CARES Act funding has been extended through December 31, 2021. Coronavirus Relief Fund direct allocation expenditures are projected to reach \$134,459,744.

CRF Direct Allocation Expenditures As of March 31, 2021

CARES Act Community Aid (11124600100)	Open PO/ Contract Amount or Program Approvals Not Yet Distributed	Actual as of Mar 31, 2021	TOTAL
Individual Assistance (Rent Mortgage Utility)	\$62,619	\$28,347,684	
Business Assistance		\$14,410,500	
Childcare Support	\$1,690,758	\$2,843,379	
Human Services and Food Banks	\$1,038,609	\$6,038,453	
PPE		\$2,395,405	
COVID-19 Testing	\$365,307	\$334,693	
SUB TOTAL	\$3,157,293	\$54,370,114	\$57,527,407
CARES Act Government Expenses (11123400100)	Open PO/Contract Amount or Program Approvals Not Yet Distributed	Actual as of Mar 31, 2021	TOTAL
Public Safety	\$3,974,534	\$47,175,567	
Municipal	\$5,292,549	\$5,398,971	
Technology	\$1,363,711	\$3,289,281	
Facility Cleaning and Modifications	\$429,682	\$2,658,252	
SUB TOTAL	\$11,060,476	\$58,522,071	\$69,582,547

TOTAL CARES Act Community Aid and Government Expense	\$14,217,769	\$112,892,185	\$127,109,954
--	--------------	---------------	---------------

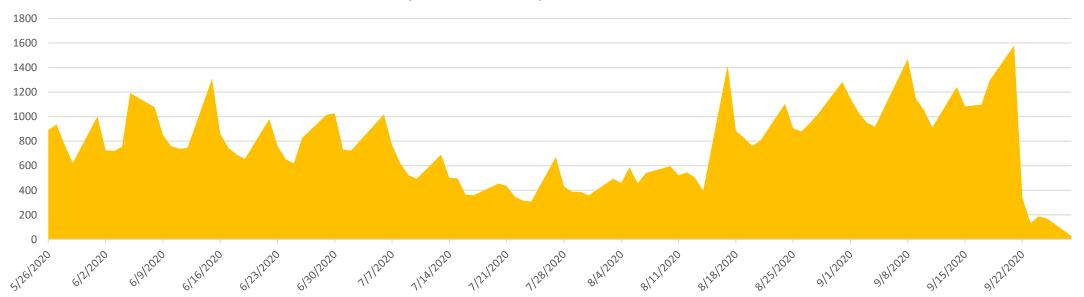
LeeCARES Programs



LeeCARES Assistance Support Call Center

Assistance Type	Call Volume	
Business Assistance	7,670	
Human Services Assistance	58,464	
TOTAL	66,134	

Daily Calls Handled by Lee CARES Call Center



LeeCARES All Individual Assistance Programs

Applications Received 31,191

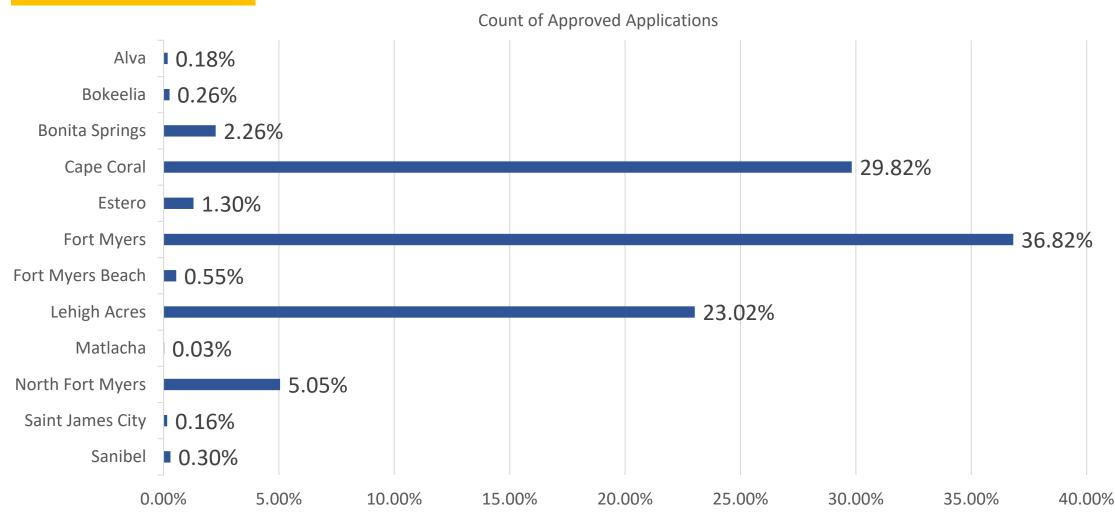
Applications Approved 20,922

Approved applications may receive multiple types of assistance.

	Total Assistance Cases	Total Payments Approved	Average Paid per Request
Electric Utility	13,926	\$4,429,011	\$318
Water Utility	6,756	\$1,375,870	\$204
Rent	9,583	\$16,214,517	\$1,692
Mortgage	3,769	\$6,390,905	\$1,696
TOTAL	34,034	\$28,410,303	

LeeCARES All Individual Assistance Programs

Assistance by Location



LeeCARES PPE Assistance

TOTAL Distributions = 9,376,515

Business PPE Round 1 & 2 (Businesses Assisted = **2,372**)

1,321,572

Childcare

186,410

PPE Available for Public (Distribution by community partners)

1,368,658

Private Schools (27 schools; 4,988 students)

14,248

Distributions to County Government Entities: County Departments, Municipalities, and Constitutionals

4,317,167

Distributions to State Entities: Assisted Living Facilities/ Nursing Homes, Emergency Operations Center Web

2,168,461

PPE Equipment	Distributed
Gloves	3,140,315
Masks and Face Shields	4,405,780
Hand Sanitizer	222,525
Disinfecting Spray/Wipes	1,417214
Other PPE Items (thermometers, gowns, etc.)	190,682

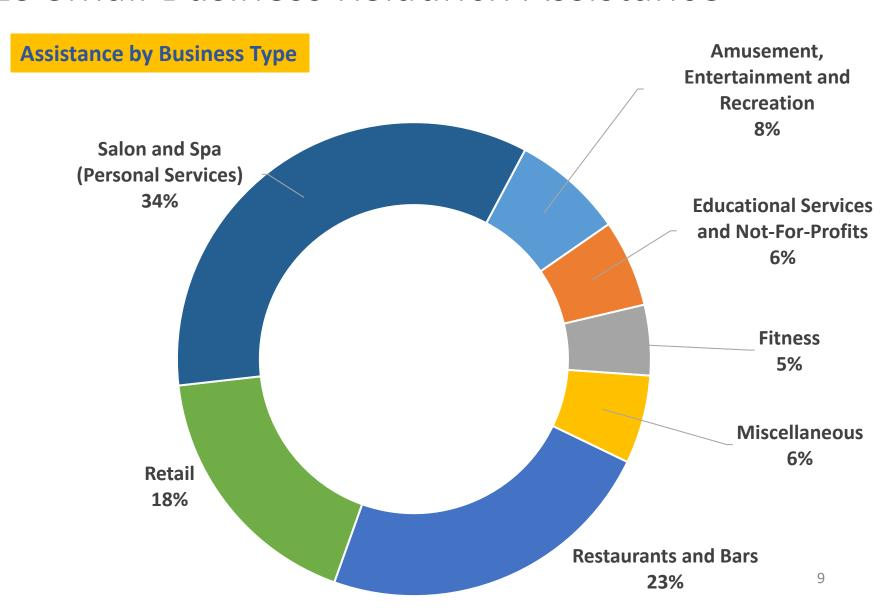
LeeCARES Small Business Relaunch Assistance

Small Business Relaunch Assistance

Applications Received **2,605**

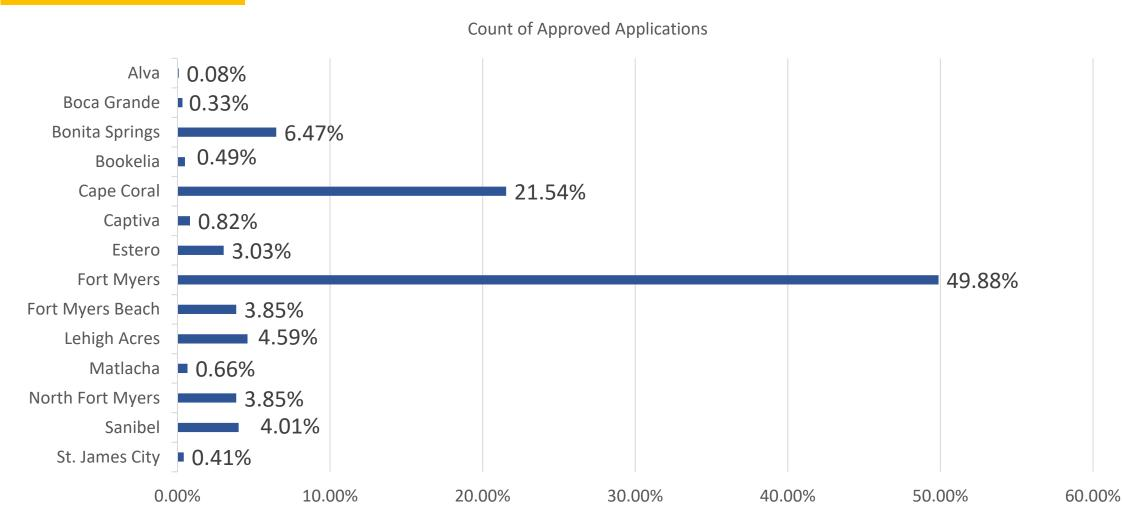
Applications Approved **1,232**

Total \$12,355,000



LeeCARES Small Business Relaunch Assistance

Assistance by Location



LeeCARES Small Business Rehire Assistance

Small Business Rehire Assistance Applications Received 336 **Applications Approved for Initial Payment** 134 Rehires (FTEs) 323 Total \$1,829,000

Non Profits Rehire Assistance Applications Received 35 Applications Approved for Payment 16 Rehires (FTEs) 43 **Total** \$221,500

LeeCARES Human Service Agencies 501(c)(3) and 501(c)(19)

Applications Received 66 Applications Approved 65 Total \$1,814,104

LeeCARES Childcare Scholarships

Scholarships Requested	Scholarships Received	Providers Enrolled	Scholarship Commitment	Total Paid Out
1,478	1,125	109	\$3,600,000	\$2,035,628

LeeCARES Childcare Facility Deep-Disinfecting Assistance

Childcare Organizations 90		Facilities Cleaned 110	
Approved Funds Requested \$918,103	Avg. Assistance Approved Per Agency \$10,201	Average Disinfecting Cycle Every 7 Days	Total Paid Out \$807,751

Initial Assistance Date — June 1, 2020 through August 7, 2020 Extended Assistance Date — August 8, 2020 through December 30, 2020 Facilities may include exterior playgrounds and buses.

LeeCARES Food Security

Food Pantry Grants

Applications Received 208

Applications Approved **66**

\$330,000

Food Bank Reimbursements

	Funds Allocated	Funds Reimbursed
Harry Chapin Food Bank	\$2,750,000	\$2,750,000
Midwest Food Bank	\$697,500	\$697,352
Community Cooperatives	\$465,000	\$465,000
TOTALS	\$3,912,500	\$3,912,352

CARES Act Coronavirus Relief Fund Expenditures

CARES Act Coronavirus Relief Fund Direct Allocation		\$134,459,744
TOTAL Actual Spent (as of February 28, 2021)	\$112,892,185	
Additional: Open PO/Contract Amount or Program Approvals Not Yet Distributed	\$14,217,769	
Balance Remaining		\$7,349,790