

One Million Residents

Lee County Government Strategic Planning 02.23.21

County Manager's Introduction

2020 Year In Review

Board Discussion

- Water Quality
- Road Projects
- Tourism
- Human Services
- Financial Stability

County Manager

Introduction



YEAR IN REVIEW

DEPARTMENT UPDATES

Fiscal Year	GF Budget	Surplus/(Deficit)	Ending Reserve	Excess Reserves Invested
09-10	\$404.8	\$(57.5)	1	
10-11	11 \$375.2 \$(44.0)		¢/171 Q\	Excess Reserves:
11-12	\$351.7	\$(33.3)	\$(171.8)	\$94.9M
12-13	\$348.9	\$(37.0)		Growth Increment
13-14	\$336.5	\$1.5		Funding:
14-15 *	\$362.6	\$6.6	\$94.0	\$62.7M
15-16 **	\$390.5	\$0.0	\$102.2	Ψο.ο
16-17	\$400.0	\$1.4	\$107.1	\$17.5
17-18	\$418.1	\$5.6	\$104.7	\$2.0
18-19	\$446.4	\$0.3	\$103.1	\$23.7
19-20	\$461.5	\$6.1	\$92.7	\$16.5
20-21	\$460.7	\$12.0	\$117.3***	\$20.3

Amounts Shown in Millions



^{*} Continuation Budget Policy Adopted March 18, 2014 and 20% General Fund Reserve Policy Adopted June 3, 2014

^{**} Growth Increment Funding Policy Adopted June 2, 2015

^{***} Estimated for Sept. 30, 2021. (Does not include \$6M in revenue stabilization fund.)

Started

Countywide Microbial Source Identification Study

Starting Soon

Yellow Fever Creek

Sunniland/9 Mile Run

Canal L-3

Completed

Nalle Grade Stormwater Project

Southern Lee County Flood Mitigation Study

NFM Nutrient & Bacteria Source Identification Study

Grants

\$7M CDBG Grant: Infrastructure Repairs to EMWCD

\$2.15M Various Other Grants:

Powell Creek, Canal L-3, Yellow Fever, Canal H-7, Industrial Park



Ongoing Flood Remediation

Alico Road Survey Work

Olga Creek Clearing

Homestead - Orange River Drainage Clearing

East Daughtry's Creek Clearing

Yellow Fever Creek Clearing

Design Canal H-7 & Industrial Park Berm

Replacements at Henderson Grade & Palm Creek

Other Notables

Changes in Proposed WRDA 2020

Big Cypress Basin Expansion

Lake Okeechobee Operations Schedule (LOSOM)

Basin Management Action Plan (BMAP)

C-43 West Basin Storage Reservoir Water Quality Feasibility Study

Chapel Branch/Popash Creek Clearing



Billy Creek Preserve Filter Marsh Project Complete



Bob Jane's Preserve Restoration Project Complete



Caloosahatchee Creeks East Restoration Project Complete



Caloosahatchee Creeks West Restoration Project Complete



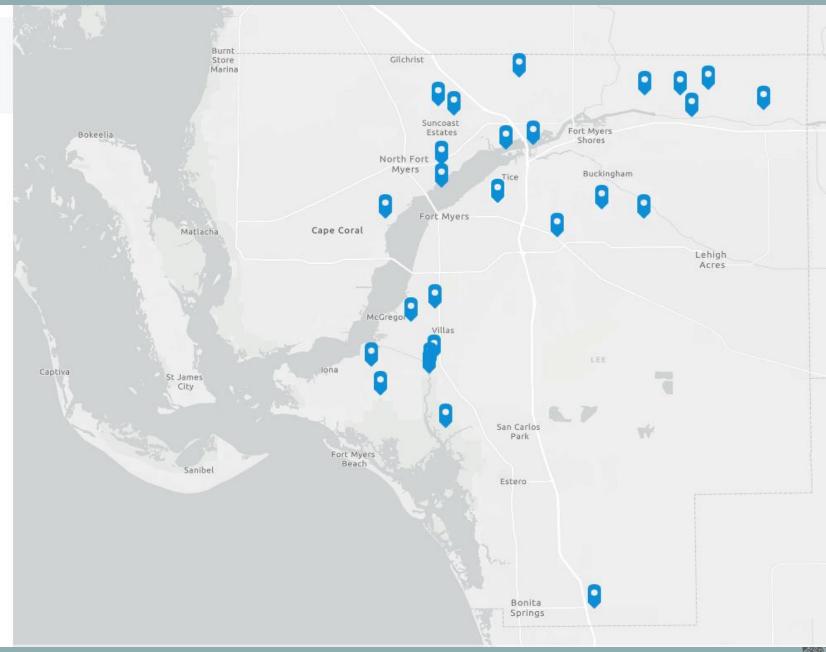
Deep Lagoon Preserve Hydrologic Restoration Project Complete



Fichter's Creek Restoration Project Complete



Island Park Filter Marsh





Project Budgets FY 19/20

St James

Water Quality \$13.6M



Gilchrist





Island Park Filter Marsh

TRANSPORTATION

Burnt Store Road

Central & North Segment Completed

South & Final Phase Underway

Charlotte County Line Segment PD&E Underway

• Segments 3 & 4 Completed - February 2021

• Segments 5 & 6 Underway - January 2022

Estero Boulevard

Homestead Road Widening

Completed

Alico Road Widening

Completed

Kismet / Littleton

Widening & Realignment Completed

FUNDING

\$146M

Littleton Corbett To US41

- Design Nearing Completion
- Bid Early 2022

TRANSPORTATION

Three Oaks Extension Bridge

• Bridge Work Design Complete

Working on ROW Acquisition

Corkscrew Road

Phase I Construction Begins April 2021

Ortiz Avenue

Colonial to MLK Bid for Construction – 2021 Q4

Big Carlos Pass Bridge

Construction Begins 2022/2023

Lehigh Acres

• \$5M Annual Resurfacing

\$148M **FUNDING**

BPAC Priorities

• \$19M Sidewalks for Next Five Years

Preventative Maintenance

• 430 Signals

Intersections

• 2,530 Painted

San Carlos Drainage

- 24 Miles Drainage Canals
- 22 Retention Ponds

Paving

• 158 Lane Miles

RFA (Request for Action)

- 3,909 Received
- Drainage, Sidewalk, Paving
- 3,552 Completed

Emergency Signal

• 601 Calls

LeeWay

• 7,610 New Customers



Interdepartmental – Rebuild Florida Grants

Critical Facility Hardening

\$10,170,398

- Hertz Arena Shelter
- Alico Arena Shelter
- Waste-to-Energy Facility

Infrastructure Repair

\$11,248,976

- San Carlos Park/East Mulloch
- Low/Mod Income Neighborhoods
- County Canals
- Richmond Ave. Pedestrian Bridge

Hazard Mitigation

\$4,860,301

 Hurricane Shelter Upgrades & Flood Control Improvements

Planning

\$253,000

Coastal Urban Risk Assessment
 & Resiliency Plan





ECONOMY



Economic Development Office

- \$16.2 Million Grant Assistance (LeeCARES)
 - 1,446 Business & Non-profits
- North Fort Myers Redevelopment
 - Merchants Crossing
 - Cross Development
- Target Industry Headquarters Projects









NORTH FACADE





Board of Lee County Commissioners | Strategic Planning | February 23, 2021

FY19/20 TDT Revenue

	FY19	FY20	Variance		
Oct	\$1,466,748	\$1,600,800	\$134,052		
Nov	1,820,431	2,147,309	326,878		
Dec	2,392,252	2,831,534	439,282		
Jan	3,639,975	4,063,657	423,682		
Feb	4,697,151	5,854,374	1,157,223		
Mar	5,893,933	7,288,017	1,394,084		
Apr	8,148,574	5,287,892	-2,860,682		
May	4,049,034	653,331	-3,395,703 -1,636,598 -549,708		
Jun	2,692,137	1,055,539			
Jul	2,951,905	2,402,197			
Aug	2,898,734	2,763,588	-135,146		
Sep	1,933,196	2,041,327	108,131		
Total:	\$42,584,071	\$37,989,567	-\$4,594,505		



FY20/21 TDT Revenue

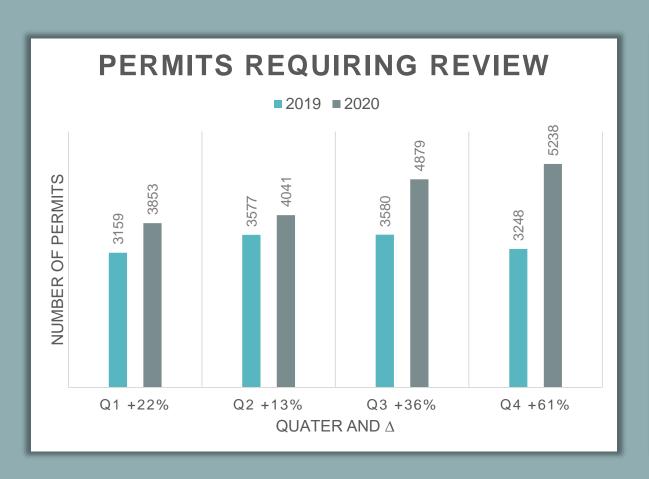
	FY20	FY21	Variance
Oct	\$1,600,800	\$1,879,213	\$278,413
Nov	2,147,309	2,203,831	56,522
Dec	2,831,534	2,402,955	-428,579
Jan	4,063,657	3,795,978	-267,679
Feb	5,854,374		
Mar	7,288,017		
Apr	5,287,892		
May	653,331		
Jun	1,055,539		
Jul	2,402,197		
Aug	2,763,588		
Sep	2,041,327		
Total:	\$37,989,567	\$10,281,977	\$-361,323

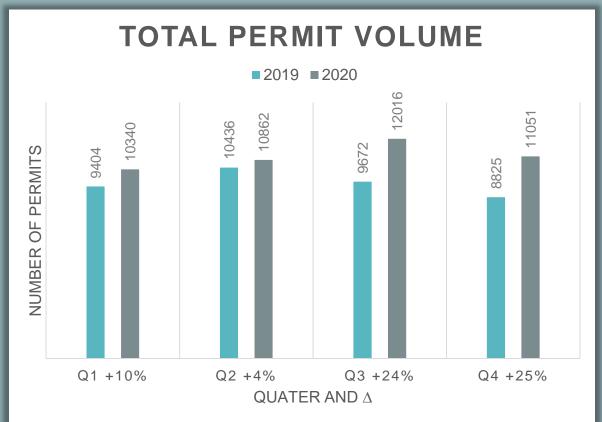
FY20/21 TDT Revenue

		FY20			Variance
	Oct	\$1,600,800	\$1,879,2	213	\$278,413
	Nov	2 147 309	2,203,8	31	54 599
Spo	rts D	evelopment	3,795		
 Tip-Off Classic Increases media value by 664% \$2,772,231- 2020 \$362,770 - 2019 				tourism • Destine • +24%	337,238 earned med n impressions (+76.4% ation wedding leads 3 FY20 5 FY21 to-date
	Sep	2,041,327			
	Total:	\$37,989,567	\$10,281,	.977	\$-361,323

BUILT ENVIRONMENT

PERMIT ACTIVITY







BUILT ENVIRONMENT

PERMIT ACTIVITY

Construction Value of Issued Permits

2019 \$1,336,266,015

<u>2020</u> \$1,448,728,628

✓ Increase + 8%



		Single Family Homes				Townhouses and Condominiums				
		Sale	, C	//Y % nange	Median Price	Y/Y % Change	Sales	Y/Y % Change	Median Price	Y/Y % Change
	Florid	da 310,3	78	5.8%	\$290,000	9.6%	119,336	2.5%	\$215,000	12.0%
ee.	€	15,541	12.7	1 %	\$289,000	11.7%	7,485	8.2%	\$209,900	9.3%

Top Florida Recycler

• 80% of Waste Generated Locally

Interlocal Agreements

- New Municipal Agreements for Waste Collection
- Potentially Through 2040

Increased Volumes Year-over-Year

- Across Most Business Segments March-December
- 248,551 Scale-house Transactions (+11.2%)
- 71,174 Tons Recycling (+2.5%)
- 91,797 Tons Construction & Demolition (+5%)
- 102,464 Tons Horticulture (+18.2%)
- 145,904 Tons Residential MSW (+13.5%)
- Exception: 125,130 Tons Commercial MSW (-10.9%)



Human & Veteran Services

Over \$11M Committed to Homeless Related Activities in 2019-20

Prevention

Rent, Mortgage & Utilities Assistance \$28.4M CARES Act Funding

Outreach & Services

Housing First Approach **HOT Teams**

Expanded Transitional Shelter Capacity

Homeless Day Shelter

Rapid Rehousing

Wrap Around Services

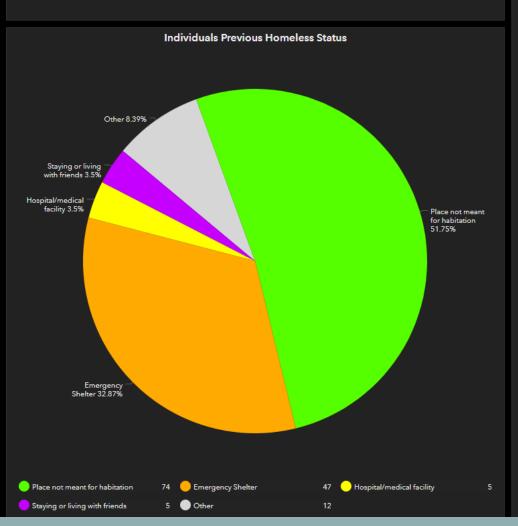


Dual Approach

Goal: Housing 100 Households in 100 Days

Housing 100 Households in 100 Days

The Lee County Continuum of Care has set a goal to house 100 households in 100 days. With an influx of resources and community collaboration, the pandemic has created a unique opportunity to quickly reduce the number of persons experiencing homelessness in Lee County. This dashboard demonstrates the progress made toward the goal, which began on December 1, 2020.



Households Housed During Goal

86

86% of Goal After 11 Weeks

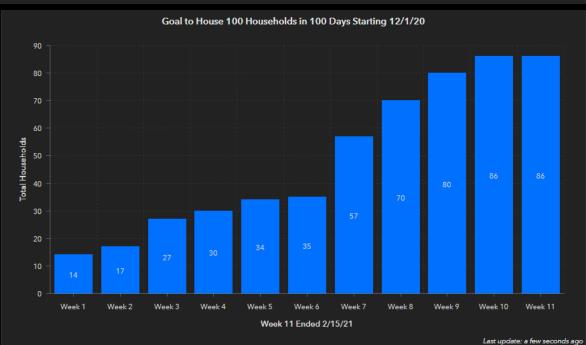
Last update: a few seconds ago

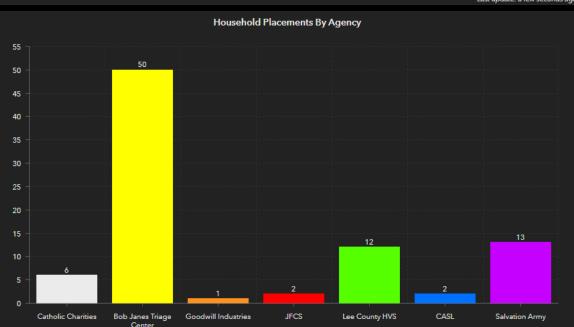
Individuals Housed During Goal

143

Children Housed During Goal

50





Transportation Development Plan

- Microtransit (Mobility on Demand)
- Frequency Improvements on Core Transit Routes
- Interlining Routes (Connectivity)
- Autonomous & Electric Vehicle Exploration



Improvements

- Launched Contactless Services
- Bus Stop & Shelter Improvements
- Transfer Station Development & Rosa Parks Renovation

Partnerships

- Community Transportation Coordinator (CTC)
- Homeless Outreach
- Vaccination Site Tram/Shuttle
- Vaccination Appointment Transportation (FMHA/FDOH)





481

Conservation Acres
Purchased FY19-20

\$11.4M

Total Purchase Price

30,225

Total Conservation Acres as of 9/30/20

UTILITIES

\$1.29B

Total Value LCU Assets

Wastewater Treatment

FY19: 4.120 Billion Gallons FY20: 4.127 Billion Gallons

Water Production

FY19: 9.371 Billion Gallons FY20: 9.494 Billion Gallons





Water Meter Connections

£ 89,136

2 90,929



Developer Contributed Assets

FY16: 67 projects – Value \$9,492,216 FY17: 47 projects – Value \$8,979,0311 FY18: 66 projects - Value \$12,708,484 FY19: 69 projects - Value \$18,580,951 FY20: 72 projects - Value \$16,992,329

UTILITIES

Major Programs & Projects

Expansion

North Lee County Water Plant

Budget \$62.6M

Thru FY24

Expansion

Three Oaks WRF & Ben Hill Force Main

Budget \$25.4M

Thru FY23

North/South Water Interconnect

Budget \$30M

Thru FY27

Deep Injection Wells

Fiesta Village & Fort Myers
Beach WRFs

Budget \$27.6M

Thru FY23



UTILITIES

Major Programs & Projects

Expansion

Expansion

North/South Water Interconnect

Deep Injection Wells

\$145.6M

PROJECTS

Thru FY24

Thru FY23

Thru FY27

Thru FY23





Sanibel Causeway





Matlacha Pier



Parks & Recreation

Lee County Kimley »Horn

Brooks Park



JY Linear Park





Public Safety

EMS

Revenue

- FY19 \$22.1M
- FY20 \$22.5M

Responses

- FY19 91,473
- FY20 92,988

Total Calls

- CY19 161,620
- CY20 164,655

Emergency Management

- Hurricane Preparation
 - 2 Events: Isaias & Eta
- Partial Activation Status: March 14, 2020
- Virtual Seminar Series for Community Hurricane Prep

Major Programs & Projects

- Public Safety Expansion Project Design
- New Hexagon CAD system October 2019
 - Partnership with LCSO
 - Emergency Dispatch Center Renovations
- P25 Analog to Digital Conversion



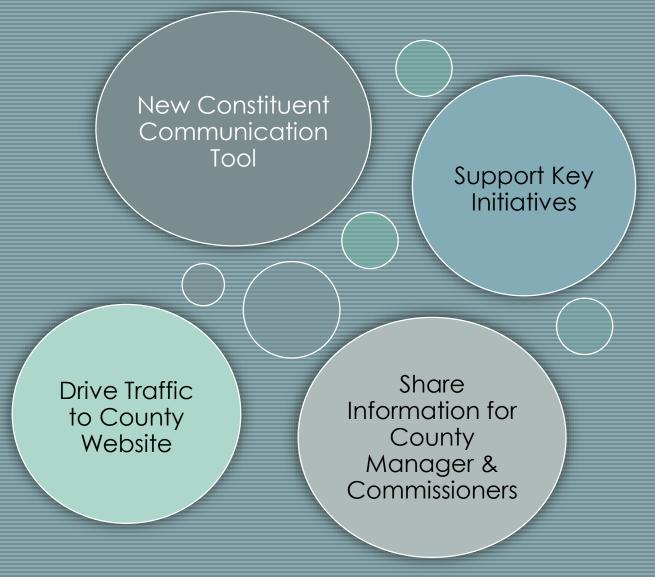






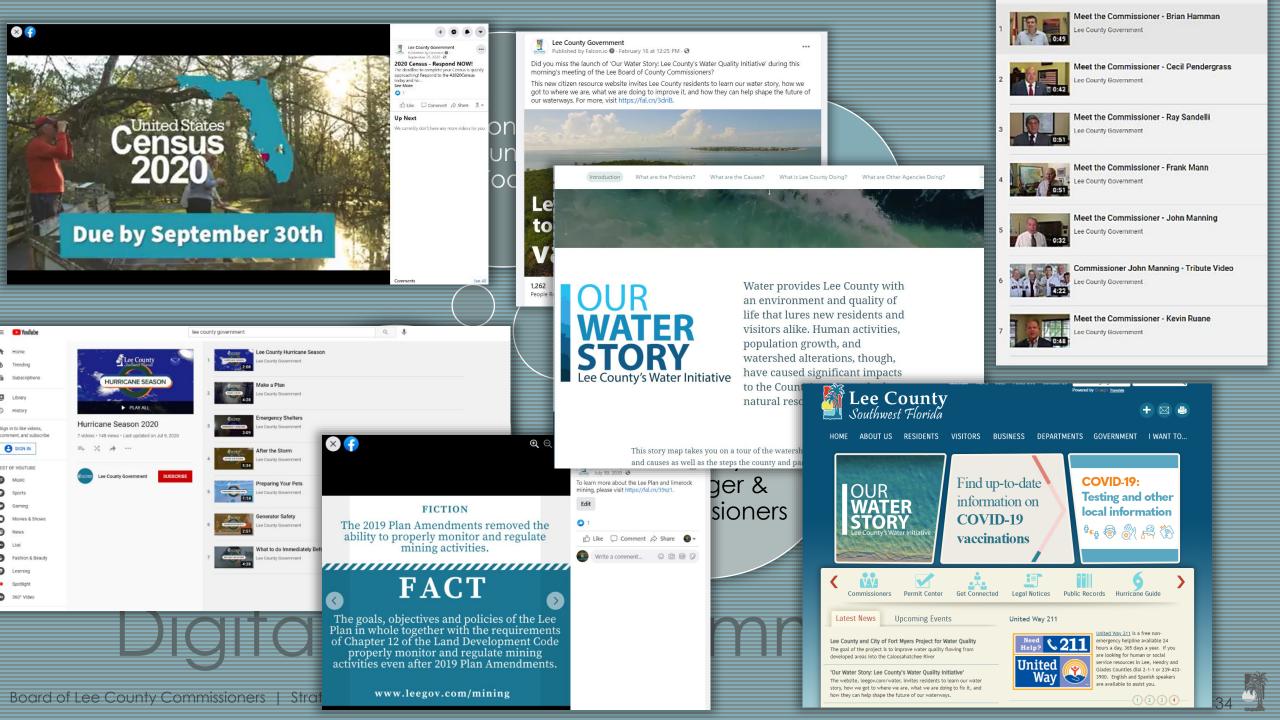






Digital Media Communication





DIGITAL MEDIA COMMUNICATIONS











Facebook

- Impressions: >4.1 million
- Organic, paid, viral content sharing
- **Reach**: >2.2 million users

Twitter

• **Reach:** >745,000 Users

YouTube

• Watch Time: >15,500 hours

LinkedIn

• Impressions: 120,200+

Email Marketing

- >13,000 active subscribers
- Started with ~6,200





County Manager's Introduction

2020 Year In Review

Board Discussion

- Water Quality
- Road Projects
- Tourism
- Human Services
- Financial Stability